Participant Guide



# PAY YOURSELF FIRST



**FDIC Money Smart for Young Adults** 



Building: Knowledge, Security, Confidence

## **TABLE OF CONTENTS**

MONEY SMART FOR YOUNG ADULTS MODULES	3
YOUR GUIDES	4
PRE-ASSESSMENT	5
CHECKING IN	6
Welcome	6
Purpose	6
Objectives	6
Agenda and Ground Rules	7
Student Materials	7
INCREASING YOUR WEALTH	8
Overview of Saving	8
Savings Tips	9
How Your Money Can Grow	10
Savings Options	13
How to Create a Savings Action Plan	18
CHECKING YOUR BALANCE	19
Module Summary	19
Knowledge Check	20
COURSE ACTIVITIES	
Activity 1: Pay Yourself First Worksheet	
Activity 2: Savings Tips	23
Activity 3: Interest	
Activity 4: Saving \$1 and \$5 a Day	
Activity 5: Four Savings Products	
Activity 6: Special Accounts	28
Activity 7: EE Bonds	31
Activity 8: Investment Products	32
Activity 9: Investment Issues to Consider	36
Activity 10: Pay Yourself First Action Plan	37
GLOSSARY	38
FOR EURTUER INFORMATION	42

# MONEY SMART FOR YOUNG ADULTS MODULES

#### **BANK ON IT**

An introduction to bank services

#### **CHECK IT OUT**

How to choose and keep a checking account

#### **SETTING FINANCIAL GOALS**

How to keep track of your money

#### **PAY YOURSELF FIRST**

Why you should save, save, save

#### **BORROWING BASICS**

An introduction to credit

#### **CHARGE IT RIGHT**

How to make a credit card work for you

#### **PAYING FOR COLLEGE AND CARS**

Know what you are borrowing before you buy

#### A ROOF OVER YOUR HEAD

What home ownership and renting are all about



#### **YOUR GUIDES**

Some students from Lakeview High are going to be your guides in this lesson. Join them throughout the module in working through some financial situations of their own!





#### **RAMÓN**

Hobbies: Movies or mini golf with his girlfriend

School life: Plays on the soccer team

Family: Born in the U.S. but his parents are from Peru; a little sister, and an

older brother who is a pilot in the Air Force

Job: Repairing computers; wants to work for NASA someday Future plans: College on a soccer scholarship to study engineering



#### GRACE

Hobbies: Art, drawing fashion sketches

School life: Prefers not to get into the high school "scene"

Family: Two parents, no siblings Job: Clothing store at the mall

Future plans: Wants to go to Fashion Design School; her parents want her to

go to college; careful with her money so she can buy art supplies



#### **TODD**

Personality: Shy, good sense of humor, intelligent

School life: Likes school but doesn't work very hard at it Job: Two part-time jobs (fast food and a grocery store)

Family: Mom and sister

Future plans: Plans to attend college but not sure where to go or how to pay

for it, but is saving all he can



#### **JASMINE**

Hobbies: Hanging out with friends, shopping, collecting teddy bears

School life: Likes English class, swims on the swim team

Job: Weekends and holidays at her aunt's gift shop

Family: Younger brother named Dominique, large extended family Future plans: In-state college, plans to be an exercise physiologist

#### **PRE-ASSESSMENT**

#### 1. WHAT IS INTEREST?

- a. The percentage of money you have in your account.
- b. The amount of money you save when you open an account.
- c. The amount of money banks pay you for keeping money on deposit with them.
- d. The amount of money you pay in order to keep your money with a bank or other financial institution

#### 2. WHAT IS THE RULE OF 72?

- a. A formula that lets you know how long it will take for your savings to double in value.
- b. A rule banks and other financial institutions use to determine interest rates.
- c. A formula to figure out how much money you can save.
- d. A rule you can use in order to determine the annual percentage yield (APY).

#### 3. BEFORE INVESTING, YOU SHOULD DO WHICH OF THE FOLLOWING?

- a. Ask your employer about how you can invest.
- b. Talk to your bank or a reputable financial adviser.
- c. Open a new savings account.
- d. Buy a house.

# 4. THIS IS AN ACCOUNT IN WHICH YOU LEAVE YOUR MONEY FOR A SET TERM AND CANNOT MAKE WITHDRAWALS OR DEPOSITS DURING THE TERM.

- a. Club Account.
- b. Money Market Account.
- c. Certificate of Deposit (CD).
- d. Statement Savings Account.

# 5. THIS IS THE PRODUCT DESIGNED FOR INVESTING MONEY OVER A LONG PERIOD OF TIME SO THAT YOU WILL HAVE MONEY TO LIVE ON WHEN YOU ARE NO LONGER WORKING.

- a. Bonds.
- b. Stocks.
- c. Mutual Funds.
- d. 401(k) Funds.

#### **CHECKING IN**

Welcome to *Pay Yourself First*! Saving money is an important part of building your financial future. This module will give you some tips to help you get started. It will also show you how your money can grow when you save and give you some important information about saving and investment products.



**PURPOSE** The *Pay Yourself First* module will help you identify ways you can save money. It will also introduce savings options that you can use to save toward your goals.

**OBJECTIVES** After completing this module, you will be able to:



- Explain why it is important to save.
- Determine goals toward what you want to save.
- Identify savings options.
- Determine which savings options will help you reach your savings goals.



#### AGENDA AND **GROUND RULES**

If you have experience or knowledge in some aspect of the training material, please share your ideas with the class. One of the best ways to learn is from each other. You might be aware of some method that has worked well for you or some pitfall to avoid. Your contribution to the class will make the learning experience that much better.

# **MATERIALS**

**STUDENT** Each of you has a copy of the *Pay Yourself First Participant Guide*. It contains:



- Materials and instructions you will need to complete the exercises
- Checklists and tip sheets related to the module content
- Space for you to take notes
- A glossary of the terms used in this module

Do you have any questions about the module overview?











#### **INCREASING YOUR WEALTH**

## OVERVIEW OF SAVING

#### THE MEANING OF "PAY YOURSELF FIRST"

Paying yourself first means that when you get a paycheck, you put some of that money in a savings account before you pay your bills or buy things that you want.

Why would you want to pay yourself first before paying bills or making a purchase?



#### BENEFITS OF PAYING YOURSELF FIRST

There are many reasons to pay yourself first. You can:



- Learn to manage money better.
- Save money toward identified goals.
- Improve your standard of living.
- Have money for emergencies.

What are some of the things people save money for?





# ACTIVITY 1: PAY YOURSELF FIRST WORKSHEET

It is important to always remember to pay yourself first by saving money whenever you can.

Look at Activity 1: Pay Yourself First Worksheet at the back of this Guide. Take a few minutes to write down what you spend in a typical day. If you spend your money differently from day to day, be sure to write down everything you can.



#### SAVINGS TIPS HOW CAN I SAVE?

Many people spend all the money they make, but saving is important. Some people believe they do not have enough money to start saving.



#### **ACTIVITY 2: SAVINGS TIPS**

What are some things you can do to start saving money? Review the tips in the back of this Participant Guide to learn more ways to save.

After you have completed Activity 2, go back to the Pay Yourself First worksheet and fill in the second half. Write down some ways to save for the goals you have already identified, using the tips and strategies we have just discussed.





Do you have any questions about these tips and strategies?



#### HOW YOUR MONEY CAN GROW

Making regular payments to yourself, even in small amounts, can add up over time. The amount your money grows depends on the interest earned and the amount of time you leave it in the account.

#### **INTEREST**

Interest is an amount of money banks or other financial institutions pay you for keeping your money on deposit with them. Interest is expressed as a percentage and is calculated based on the amount of money in your account.

If you have \$1,000 stashed away under your mattress for a year, it will still be \$1,000 at the end of the year, providing that it has not been lost or stolen. Your mattress is not paying you interest for keeping your money under it.

#### **COMPOUND INTEREST**

Compounding is how your money can grow when you keep it in a financial institution that pays interest. When the bank compounds the interest in your account, you earn money on the previously paid interest, in addition to the money in your account. But not all savings accounts are created equal. This is because interest can be compounded daily, monthly, or annually.



#### **ACTIVITY 3: INTEREST**

Compound interest may seem like it takes awhile to really add up, but saving just a little a day and accruing interest will pay off in the end!

Look at Activity 3: Interest at the back of this Guide. Review the Annual vs. Daily Compounding chart to see how much your money can grow.





#### **ACTIVITY 4: SAVING \$1 AND \$5 A DAY**

You may or may not currently have a savings account, but it's never too early to start saving!

You do not need \$1,000 to see the power of compounding. Look at Activity 4: Saving \$1 and \$5 a Day at the back of this Guide. It shows that even small amounts of savings add up.



Do you have any questions about compound interest?

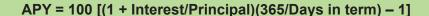


#### **ANNUAL PERCENTAGE YIELD (APY)**

APY reflects the amount of interest you will earn on a yearly basis. It is expressed as a percentage.

- The APY includes the effect of compounding. The more often your money compounds, the higher the APY and the more interest you will receive.
- When comparing different accounts, you should compare the APYs of the savings products, not the interest rates.

#### HERE'S HOW TO CALCULATE APY



- Principal is the amount of funds assumed to have been deposited at the beginning of the account.
- Interest is the total dollar amount of interest earned on the Principal for the term of the account.
- Days in term is the actual number of days in the term of the account.

When the days in term is 365, the annual percentage yield can be calculated by use of the following simple formula:

For example, if a bank pays \$61.68 in interest for a 365-day year on \$1,000 deposited into an account, using the general formula above, the annual percentage yield is 6.17%:

$$APY = 100[(1 + 61.68/1,000)(365/365) - 1]$$
  
 $APY = 6.17\%$ 

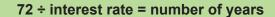
Or, using the simple formula above since, as an account without a stated term, the term is deemed to be 365 days:

If you are planning on opening a savings account or want to get more out of the one you already have, ask your bank's customer service representative for the Truth in Savings disclosures. These disclosures list the APY and other important information that you should know about the accounts you are interested in.

#### **RULE OF 72**

The Rule of 72 is a formula that lets you estimate how long it will take for your savings to double in value. This calculation assumes that the interest rate remains the same over time and interest is compounded once a year.

#### HERE IS HOW YOU USE THE RULE OF 72



- Divide 72 by the current interest rate to determine the number of years that it will take to double your initial savings amount.
- For example, if you invest \$50 in a savings account at a 4 percent interest rate, it will take 18 years for your initial savings of \$50 to double.

$$72 \div 4 = 18$$

You can also find the interest rate you need to have when you know how many years you want your initial savings amount to double. Here is an example of how this works:

• If you put \$500 in an account that you want to double in 12 years, you will need an interest rate of 6 percent.

$$72 \div 12 = 6$$

Let's see if you can figure out the interest rate of a savings account.

• If you want your savings account to double in value in 20 years, what interest rate would the account need to have?



Do you have any questions about the Rule of 72?

#### SAVINGS OPTIONS

There are two basic ways to save money. You can open a savings account at a federally insured bank or credit union or you can invest your money. An important difference between the two is that savings accounts are federally insured and investments are not.

#### **OPEN A SAVINGS ACCOUNT**

We have already seen that, with a savings account, you make money by earning interest. The bank pays you interest for the opportunity to use your money. A savings account also ensures that your money is safe and that you have easy access to it.

The Federal Deposit Insurance Corporation (FDIC) guarantees your money in insured financial institutions up to the maximum allowed by law. Likewise, the National Credit Union Administration or NCUA insures your money at insured credit unions. This means that if your financial institution goes out of business, the FDIC or NCUA will make sure that you get your money.

The FDIC has an online tool called Electronic Deposit Insurance Estimator (EDIE). EDIE lets you calculate the insurance coverage of your accounts at each FDIC insured institution.



#### **ACTIVITY 5: FOUR SAVINGS PRODUCTS**

With these savings products, you will likely receive a statement from your financial institution. Remember to always check your bank records and statements to be sure they are accurate.

Look at Activity 5: Four Savings Products at the back of this Guide. Try to match the name of the account with its description. Do not worry if you do not know the answer.



Do you have any questions about these savings products?





#### **ACTIVITY 6: SPECIAL ACCOUNTS**

Although you might not be planning for your future now, it is never too early to think about how you will save money. There are two special accounts that will help you save money:

- The Individual Development Account (IDA).
- The 529 College Savings Plan.

Look at Activity 6: Special Accounts at the back of this Guide. Review the two different types of accounts with your instructor.



Do you have any questions about these special accounts?



#### **BUY AN INVESTMENT**

You've probably heard a lot about investing and how sometimes it can be good or bad. It is important to be well-informed before making an investment. You probably do not have the extra money to begin investing now, but you will soon and this information is very important for your financial success and stability.

An investment is a long-term savings option that you purchase for future income or financial benefit. Many banks now sell investment products, such as mutual funds.

- While some investment products are sold at banks, they are not the same as deposit accounts because the money you invest is not federally insured.
- When you invest money, there is also a greater risk of losing it than if you put your money in a savings or other deposit account. In fact, there is a possibility that you might lose the entire amount you invest if the investment does not perform well.
- Because of the risk, your investment may earn and grow more than a regular savings account. In general, the higher the risk, the higher the expected rate of return on the investment.

You make money on investments by selling them for more than you paid for them, or by earning dividends and interest. The money you earn is considered income; therefore, you may have to pay taxes on it.

#### **BEFORE YOU INVEST**

If you are interested in learning more about investment products, talk to:

- Your bank
- A reputable financial advisor, or
- An investment firm

When you become employed, ask your employer about any retirement accounts that are offered through your job. Retirement accounts, such as a 401(k), typically require you to be a full-time employee so you may not be eligible until after college or when you have a full-time job. You can also do your own research on investments. A public library or the Internet is a good place to start.

#### **INVESTMENT PRODUCTS**

Some more popular types of investment products that you can buy include:

- Bonds
- Stocks
- Mutual funds
- Retirement investments

Most financial advisors recommend that, before you buy any of these investment products, you should have a savings cushion that will allow you to pay your expenses for two to six months. Any money you have saved beyond this amount can be used for investing. Because of this, you will want to wait until you are financially stable before investing. In case of an emergency, sudden illness, or job loss, you always want to be able to support yourself.





#### **ACTIVITY 7: EE BONDS**

You might already know a little about investment products. You saw in the comic at the beginning of the module that Jasmine received a \$100 savings bond from her grandmother. What does this mean?

Look at Activity 7: EE Bonds at the back of this Guide. There are two kinds of savings bonds, I bonds and EE bonds. Answer the questions in Activity 7 and review your answers with your instructor.





#### **ACTIVITY 8: INVESTMENT PRODUCTS**

There are a variety of investment products you can use in order to increase your savings. Be careful to research all of your investment options to choose which is best for you.

Look at Activity 8: Investment Products at the back of this Guide. Divide into groups and come up with a list of points to describe your assigned investment product. Each group will present what they find to the class.



Do you have any questions about these investment products?



#### HOW TO CHOOSE THE BEST INVESTMENT

Investments can benefit you financially, but you need to be well prepared and ready to take on the responsibility. Do not rush into any investment. Make sure you know all things to consider when choosing an investment.



#### **ACTIVITY 9: INVESTMENT ISSUES TO CONSIDER**

Before deciding to invest, look at strategies that will help you choose the best investment.

Look at Activity 9: Investment Issues to Consider at the back of this Guide. Review the materials before you begin investing. Check out the resources listed for more information.



Do you have any questions about these investment issues?



#### **OTHER INVESTMENTS**

Owning a home or business are two additional ways to invest. Why do you think owning a home is an investment?

When your home increases in value and your debt decreases as you pay the mortgage, your equity increases. Equity is the difference between how much the house is worth and how much you owe on the house.

Example:		
Value of home Minus Debt (how much you owe)	\$250,000 - \$200,000	
Equity	= \$ 50,000	

Owning a business is an investment as well. Starting a business can be risky. If planned and managed correctly, however, the business has the potential to increase your future financial security.

These are things to think about as you become adults. Purchasing a home and opening a business may be things you want to think about after college or when you enter the work force.



Do you have any questions about the investments and strategies we have discussed?



#### HOW TO CREATE A SAVINGS ACTION PLAN

#### **DECISION FACTORS**

You need to consider three decision factors when selecting the best savings and investment options.

- How much money do you want to accumulate over a certain period of time? You can figure this out by using the Rule of 72. This rule tells you how long it will take for your savings to double in value. It also tells you what interest rate you will need when you know in how many years you want your money to double.
- How long can you leave your money invested? If you have some money you will not need for several years, you might consider investment options such as stocks, bonds, or mutual funds. On the other hand, if you think you might need access to your money right away, it might be best for you to keep it in a savings account where you have immediate access to it.
- How do you feel about risking your money? As we have seen, if you are not comfortable with risk and cannot afford to lose the money, you might consider depositing your money in an insured financial institution. You will need to shop around for the account that best meets your needs.



# ACTIVITY 10: PAY YOURSELF FIRST ACTION PLAN

Use the Pay Yourself First Action Plan to write down the action steps you intend to take to save toward your goals.

Look at Activity 10: Pay Yourself First Action Plan at the back of this Guide. The top half of the plan gives you space to record answers to decisions you need to make before deciding on the steps you will take. The bottom half of the plan gives you space to record the steps you can start taking now, a month from now, and a year from now.



Do you have any final questions about paying yourself first?









#### **CHECKING YOUR BALANCE**

#### **MODULE SUMMARY**



You have completed the *Pay Yourself First* module. We have covered a lot of information today about how to save for the future. You learned:

- What it means to pay yourself and how you can benefit by doing it.
- Tips to help you save more.
- How your money can grow with compound interest.
- A number of saving and investment options.
- How to decide what savings and investment options are best for you.

You should now be able to take this information and begin saving!



#### **KNOWLEDGE CHECK**

#### 1. WHAT IS INTEREST?

- a. The percentage of money you have in your account.
- b. The amount of money you save when you open an account.
- c. The amount of money banks pay you for keeping money on deposit with them.
- d. The amount of money you pay in order to keep your money with a bank or other financial institution.

#### 2. WHAT IS THE RULE OF 72?

- a. A formula that lets you know how long it will take for your savings to double in value.
- b. A rule banks and other financial institutions use to determine interest rates.
- c. A formula to figure out how much money you can save.
- d. A rule you can use in order to determine the annual percentage yield (APY).

#### 3. BEFORE INVESTING, YOU SHOULD DO WHICH OF THE FOLLOWING?

- a. Ask your employer about how you can invest.
- b. Talk to your bank or a reputable financial adviser.
- c. Open a new savings account.
- d. Buy a house.

# 4. THIS IS AN ACCOUNT IN WHICH YOU LEAVE YOUR MONEY FOR A SET TERM AND CANNOT MAKE WITHDRAWALS OR DEPOSITS DURING THE TERM.

- a. Club Account.
- b. Money Market Account.
- c. Certificate of Deposit (CD).
- d. Statement Savings Account.

# 5. THIS IS THE PRODUCT DESIGNED FOR INVESTING MONEY OVER A LONG PERIOD OF TIME SO THAT YOU WILL HAVE MONEY TO LIVE ON WHEN YOU ARE NO LONGER WORKING.

- a. Bonds.
- b Stocks
- c. Mutual Funds.
- d. 401(k) Funds.



**COURSE ACTIVITIES** 

#### **ACTIVITY 1: PAY YOURSELF FIRST WORKSHEET**

MY SAVINGS GOALS:
I CAN USE THESE TIPS TO SAVE TOWARD MY GOALS:

#### **ACTIVITY 2: SAVINGS TIPS**

#### **GENERAL TIPS**

- Consider needs versus wants. Think about the items you purchase on a regular basis. These add up. Where can you save?
  - · Do you eat out a lot?
  - · Can you cut back on daily expenses, such as coffee, candy, or soda?
- If you receive cash as a gift, save at least part of it.

#### WHEN YOU ARE ON YOUR OWN

- Pay your bills on time. This saves the added expense of:
  - · Late fees
  - · Extra finance charges
  - · Disconnection fees for utilities such as phone or electricity and fees to reestablish connection if your service is disconnected
  - · The cost of eviction or repossession
  - · Calls from bill collectors and collection letters
- Use direct deposit or automatic transfer to savings.
  - · When you get paid, put a portion in savings through direct deposit or automatic transfer.
  - · If you have a checking account, you may sign up to have money moved into your savings account every month. What you do not see, you do not miss!
  - · Ask your employer if you can purchase U.S. Savings Bonds through payroll deduction; otherwise, you can at www.treasurydirect.gov.
- Consider opening a checking account at a bank or credit union instead of using check-cashing stores. If you use check-cashing stores regularly, you might pay \$3 to \$5 for each check you cash. This can easily add up to several hundred dollars in fees every year. If you would like more information about checking accounts, review the "Check It Out" module.
- If you get a raise or bonus from your employer, save that extra money.

- Avoid debt that does not help build long-term financial security. For example, avoid borrowing money for things that do not provide financial benefits or that do not last as long as the loan. Examples include: a vacation, clothing, and dinners out in restaurants. Examples of debt that helps build long-term financial security include:
  - · Paying for college education
  - · Buying or remodeling a house
  - · Buying a car to get to work
- If you have paid off a loan, keep making the monthly payments to yourself. You can save or invest the money for your future goals.
- Save your change at the end of the day. Take that change and deposit it into the bank every week or month.
- When you get a tax refund, save it rather than spend it.
- If your work offers a retirement plan, such as a 401(k) or 403(b) plan that deducts money from your paycheck, join it! Most employers will match up to \$.50 on each dollar you contribute. The matched amount is free money! Even if retirement is 45 years away, this is an excellent way to save. By starting young, you will be able to save less money than if you waited until you were older to start save, thanks to the power of compound interest that allows money saved early to grow significantly over a longer period of time.

#### **INVESTING**

- If you decide to make investments, do your homework. Know what you are
  investing in. Get professional advice if you need it. You should have enough
  money in savings to pay for two to six months of expenses in case of emergency.
  Make sure you have an emergency savings account before considering investing in
  non-deposit products.
- If you own stocks, reinvest the dividends to purchase more stocks. Some companies offer an easy way to do this called a **Dividend Reinvestment Program** (**DRIP**). This process increases your investment faster, similar to compounding.
- If you are interested in learning about investing, consider joining an investment club. Investment clubs are groups of people who work together to understand the process and value of investing even small amounts of money (as little as \$5 to \$10).

#### **ACTIVITY 3: INTEREST**

#### **ANNUAL VS. DAILY COMPOUNDING**

The more frequently interest compounds, the faster it grows.

Annual Compounding	Daily Compounding
Start with \$1,000 at 5%, compounded annually	Start with \$1,000 at 5%, compounded daily
At the end of the first day, still \$1,000	At the end of the first day, \$1,000.14
At the end of the year, \$1,050.00 – \$50 or 5% of \$1,000 added to the original deposit	On the second day, add the interest earned, 14 cents, and compound the total amount – \$1,000.14
	At the end of the year, \$51.27 is compounded and added to \$1,000.00 for a total after one year of \$1051.27
Total: \$1,050.00	Total: \$1,051.27

#### **COMPOUNDING INTEREST OVER TIME**

	5 years	10 years
Mattress-NO interest	\$1,000	\$1,000
Annual compounding at 5%	\$1,276	\$1,629
Monthly compounding at 5%	\$1,283	\$1,647
Daily compounding at 5%	\$1,284	\$1,649

14 cents adds up over time when compounded daily!

## **ACTIVITY 4: SAVING \$1 AND \$5 A DAY**

#### **SAVING \$1 A DAY**

	No Interest	5% Daily Compounding
Year 1	\$365	\$374
Year 5	\$1,825	\$2,073
Year 10	\$3,650	\$4,735
Year 30	\$10,950	\$25,415

#### **SAVING \$5 A DAY**

	No Interest	5% Daily Compounding
Year 1	\$1,825	\$1,871
Year 5	\$9,125	\$10,366
Year 10	\$18,250	\$23,677
Year 30	\$54,750	\$127,077

#### **ACTIVITY 5: FOUR SAVINGS PRODUCTS**

#### **INSTRUCTIONS**

Refer to the list of savings products on the slide. Fill in the blank with the name of the savings product that best describes it.

- 1. This is an account you join to save money for a special reason, such as a holiday, family vacation, or college. These accounts usually require you to make regular deposits.
- 2. This is an account in which you leave your money for a set period of time, such as six months or one, two, or five years. This period of time is called a term. You cannot make deposits or withdrawals during this term. You usually earn a higher rate of interest than with a regular savings account. The longer you promise to keep your money in the account, the higher the interest rate. You will have to pay a fee if you withdraw your money before the term has ended.
- 3. This account usually pays a higher rate of interest and usually requires a higher minimum balance to earn interest than a regular savings account. This account pays a higher rate of interest for higher balances. It does not have a fixed term. You can make deposits and withdrawals.
- 4. This account earns interest, and you will usually receive a quarterly statement that lists all your transactions withdrawals, deposits, fees, and interest earned.

#### **ACTIVITY 6: SPECIAL ACCOUNTS**

#### **INDIVIDUAL DEVELOPMENT ACCOUNT (IDA)**

#### WHAT IS AN INDIVIDUAL DEVELOPMENT ACCOUNT?

Individual development accounts (IDAs) are matched savings accounts. When an account is matched, it means another organization, such as a foundation, corporation, or government entity agrees to add money to your account to match the money you save in it.

#### WHY WOULD AN ORGANIZATION DO THAT?

Organizations will match the money people save in IDAs to encourage low-income families to save money on a regular basis. IDAs are based on the concept that asset building is necessary to break the cycle of poverty and to help families become financially independent. Asset building refers to people purchasing or holding items that will help them financially in the future. Organizations involved in IDA programs want to help low-income families achieve self-sufficiency.

#### WHAT CAN I USE IDAS FOR?

If you open an IDA, the money must be used for a specific purpose. Allowable purposes may include:

- Job training
- College education
- Small business start-up
- Down payment for a home

There are a few programs that allow you to save for other purposes. However, most programs will only offer accounts for the purposes listed above, because they are likely to increase your future financial security.

#### **HOW DO IDAS WORK?**

Each IDA program is a little different, so you must ask the person who runs the program in your area about the details. However, all IDA programs have many similar features. IDA programs are generally run by local community-based organizations. They help to recruit eligible people into the program and usually organize the required training sessions for the participants.

Most IDA programs require that the participants take a certain number of financial education courses.

Your reward for saving is the education you receive throughout the program and the money that gets added to your account at the end of the program.

#### **HOW CAN I OPEN AN IDA?**

If you are interested, you can:

- Check the following Web sites to search for programs by state: www.gwbweb.wustl.edu/users/csd/ida/ida/html and www.idanetwork.org.
- Ask local Community Action Agencies, other community groups, and bankers if they know of any programs in the area.

#### **529 COLLEGE SAVINGS PLAN**

#### WHY IS IT IMPORTANT TO SAVE FOR COLLEGE?

According to U.S. Census Bureau statistics, people with a college degree earn over 62 percent more on average than those with only a high school diploma. Over a lifetime, that is a more than \$1 million gap in earning potential. It is wise to consider getting an education beyond high school.

#### WHAT IS A 529 PLAN?

A 529 Plan is an education saving plan operated by a state or educational institution. It is designed to help families set aside funds to pay for future college costs. There are two kinds of plans: prepaid tuition and savings. Every state offers at least one kind of 529 Plan.

- 529 Prepaid Tuition Plan The states offer prepaid tuition contracts covering instate tuition. If you want to study in a private or out-of-state school, some plans allow you to transfer the value of the contract to that school, but you may not get the full value of your prepaid amount. Check with your local plan administrator for details. Some higher education institutions also offer their own 529 prepaid programs that allow you to target your tuition prepayment to the sponsoring institution or group of institutions.
- **529 Savings Plan** The full value of the account can be used at an accredited college or university in the United States and at some foreign institutions. See the plan administrator for a current list. Some institutions also offer prepaid savings plans.

#### WHAT ARE THE ADVANTAGES OF 529 PLANS?

- Investment grows tax deferred, and distributions are federal tax-free if they are for college costs of the beneficiary.
- The amount is under your control, unlike the case of the custodial account under the Uniform Transfer to Minors Act (UMTA). Under UTMA, the child has control of the money when he or she reaches the legal age of 18.
- Plan assets are professionally managed either by the state's treasury office or by an outside investment firm hired as the program manager.
- Everyone is eligible. There are no income limitations or age restrictions.

#### WHAT ARE SOME WAYS TO SAVE FOR COLLEGE?

- Establish 529 Plans to save for college (tax deferred).
- Buy U.S. Savings Bonds to save for college. This is easy through automatic payroll deductions, and earnings may be tax-exempt if qualified.
- Reduce college costs by completing college work during summer terms at a school close to home, provided the credits will transfer.
- Take some transferable credits when in high school by attending advanced placement courses in the senior year, or taking a College Level Examination Program (CLEP) exam.
- Consider studying in-state and commuting to college from home to lower tuition, room, and board cost.
- Buy used books and reduce the use of supplies.
- Learn to cook and do laundry to reduce the cost of living while boarding.
- Plan ahead for trips between school and home on the holidays and school breaks. Catch super-saver deals.
- Look for need-based and academic achievement-based scholarships.
- Check out the ROTC office on campus for scholarship offers if you are interested in serving in the military.
- Apply for federal and private student loans.
- Apply for home equity loans, or get loans from parents or family.

#### **ACTIVITY 7: EE BONDS**

#### INSTRUCTIONS

Read the following information about EE bonds. Think about what Jasmine did with the \$100 savings bond from her grandmother.

EE Bonds are reliable, low-risk government-backed savings products that you can use toward your education, birthday and graduation gifts, and other special events. Series EE Bonds purchased on or after May 1, 2005, earn a fixed rate of return, letting you know what the bonds are worth at all times. EE Bonds are purchased at half their face value, so the \$100 bond that Jasmine's grandmother purchased was only \$50 at her local financial institution. EE Bonds must be held for at least one year before they can be cashed. If an EE Bond is cashed within the first five years, there is a 3-month interest penalty.

#### ANSWER THE FOLLOWING QUESTIONS.

- 1. What would you do if you received a \$100 savings bond?
- 2. If the \$100 bond is all Jasmine has, can she afford an \$85 purse?
- 3. How long will it take the bond to be worth face value?
- 4. Is this really a good investment? How long would you have to keep the bond for it to reach its maximum earning potential?

#### **ACTIVITY 8: INVESTMENT PRODUCTS**

#### SAVINGS BONDS AND TREASURY SECURITIES

#### **SAVINGS BONDS**

**I Bonds** are purchased at face value, which is the amount printed on the bond. In other words, a \$50 bond will cost \$50. I Bond interest is composed of a fixed rate plus an inflation rate. Interest is added to the bond monthly and is paid when the bond is cashed. I Bonds must be held for one year before they can be cashed. If an I Bond is cashed within the first five years, there is a 3-month interest penalty.

**EE Bonds** are purchased at half their face value, so a \$50 bond will cost \$25. If you buy EE bonds electronically directly via *www.TreasuryDirect.gov*, they are sold at face value. All EE Bonds purchased after May 2005 earn a fixed rate of interest. EE Bonds must be held for at least one year before they can be cashed. If an EE Bond is cashed within the first five years, there is a 3-month interest penalty.

#### OTHER TREASURY SECURITIES

The Federal Government also offers some other investment products:

- Treasury bills, or T-bills, are sold at a discount from their face value and range in terms from a few days to six months. When a T-bill matures, you will be paid the face value. They pay interest every six months.
- Treasury notes or T-notes pay interest every six months and are issued in terms of 2, 3, 5, and 10 years.
- Treasury Inflation-Protected Securities (TIPS) provide protection against inflation, and the interest rate is tied to the Consumer Price Index. TIPS pay interest twice a year.
- Treasury bonds or T-bonds pay interest every six months and range in terms from 10 to 30 years.

The minimum purchase price for these products is \$1,000. Buying U. S. Treasury Securities and Savings Bonds is a safe investment because your money is backed by the U.S. government. Savings bonds may be purchased through a payroll deduction, through your financial institution, and at www.TreasuryDirect.gov.

#### **CORPORATE BONDS**

When you buy this investment product, you are lending money to a corporation for a certain period of time, called a term. The corporation promises to repay the amount of money you are lending it on a specified date in the future. In addition, it may promise to make regular interest payments to you. You may lose money if the corporation fails to honor its promises.

#### **STOCKS**

When you buy a stock, you own part of the company, called a share. A company that does well might periodically pay you dividends. Dividends are the portions of the company's profits that it gives to you as a shareholder.

The value of your investment changes according to the stock market. When you sell the stock, you may either earn additional money or lose money.

#### **MUTUAL FUNDS**

Mutual funds are offered by companies that combine money from many investors to purchase numerous separate investments. The investment products in a mutual fund are managed by a professional and typically include numerous stocks and bonds.

By combining your money with the money of other investors, you can diversify even a small investment. Diversification is the concept of "don't put all of your eggs in one basket." Diversification reduces the risk that you will lose your money because you spread the risk of loss across many savings and investment options. Like stocks, mutual funds may pay dividends, and may also gain or lose money over time.

#### RETIREMENT INVESTMENTS

Several investment products are designed to help you save toward retirement:

- Individual retirement arrangements (IRAs)
- 401(k) and 403(b) plans
- Variable annuities

#### **INDIVIDUAL RETIREMENT ARRANGEMENTS (IRA)**

An IRA is the most basic sort of retirement arrangement. If it is held by an insured financial institution, it is insured up to the maximum allowed by law. When you are interested in opening an IRA, talk to a tax advisor for more details.

#### TRADITIONAL IRA

A traditional IRA is a personal savings plan that gives you tax advantages for saving for retirement. Contributions to a traditional IRA may be tax deductible based on the amount of your contribution and your income. The earnings on the amounts in your IRA are not taxed until they are distributed. The portion of the contributions that was tax deductible also is not taxed until distributed. A traditional IRA can be established at many different financial institutions, including banks, insurance companies, and brokerage firms.

#### **ROTH IRA**

A Roth IRA is also a personal savings plan but operates somewhat the reverse of a traditional IRA. For instance, contributions to a Roth IRA are not tax deductible while contributions to a traditional IRA may be deductible. However, while distributions (including earnings) from a traditional IRA may be included in income, the distributions (including earnings) from a Roth IRA are not included in income. For both IRA types – traditional and Roth – earnings that remain in the account are not taxed. A Roth IRA can be established at the same types of financial institutions as a traditional IRA.

#### PAYROLL DEDUCTION IRA

Under a payroll deduction IRA, an employee establishes an IRA (either a traditional or a Roth IRA) with a financial institution. The employee then authorizes a payroll deduction for the IRA, with the remainder of the employee's pay distributed to the employee as before.

#### 401(k) AND 403(b) PLANS

A 401(k) plan is a retirement savings plan established by an employer that lets its employees set aside a percentage of their pay before taxes are taken out. Often, employers may offer matching contributions.

A **403(b)** plan is a retirement savings plan for employees of public schools and certain tax-exempt organizations.

Characteristics of 401(k) and 403(b) plans include:

- Maximum contribution limit per year
- Penalty on early withdrawal before age 59½, except in special circumstances
- They are portable. You can roll over to an IRA, or roll over into the 401(k) plan of your new employer.
- You may be able to choose how to invest the money in your plan.

#### **VARIABLE ANNUITIES**

A variable annuity is an insurance contract that invests your premium in various mutual fund-like investments. It is usually sold by financial brokers and insurance agents as an investment toward retirement. The brokers and agents earn a commission on the annuity sold and may be motivated to sell you something that may not be best for you financially.

Variable annuities can be very costly. You should hold the annuity for at least 10 to 20 years to justify the fees. Fees associated with variable annuities include:

- High annual fees, typically 50 percent to 100 percent more than annual fees of comparable mutual funds
- Surrender charges on early withdrawal and withdrawal over a certain percentage
- Ten percent federal tax penalty on early withdrawal before age 59½
- Life benefit guarantee fee

A life benefit guarantee fee is a fee the investor pays to guarantee that the investor gets at least the original investment back at retirement.

#### **ACTIVITY 9: INVESTMENT ISSUES TO CONSIDER**

#### **BEFORE INVESTING, MAKE SURE TO:**

- Learn as much as you can about the investment from the prospectus, financial magazines, and the plan administrator.
- Remember that past performance is not a guarantee of future performance.
- Consider how long you plan to keep your money in the investment. If you invest over time, you are better able to ride out the ups and downs of the stock market.
- Do not put all your eggs in one basket. You should have a mix of investment products that reflect your needs for return, safety, and long-term savings.
- Your ideal composition of investment products will shift over time, so re-evaluate what you have from time to time.
- Determine how much risk you are willing to tolerate. Remember, there is a tradeoff between risk and return.

#### BEFORE INVESTING FOR RETIREMENT:

- If you have a full-time job, ask your employer about any retirement accounts that are offered through your job.
- Learn more about investment options from your bank's customer service representative or a reputable financial advisor.
  - · Do not follow investment advice blindly. Do your own research.
  - · Read the prospectus of an investment product or instrument carefully.
  - · Get more information from reliable sources.
  - · Use the public library for more resources.
- Do not invest in anything you do not fully understand.

Remember, investments are NOT federally insured. You can lose the interest AND the principal of your investment.

#### **RESOURCES**

- Internal Revenue Service: www.irs.gov
- More information can be found at www.pueblo.gsa.gov/cic\_text/money/401k/401k.htm

#### **ACTIVITY 10: PAY YOURSELF FIRST ACTION PLAN**

#### **DECISION FACTORS**

Use the Rule of 72 to figure out how much you want to accumulate over a certain period of time? Think about big ticket items that you may want (i.e., college costs, a car).

If you are able to invest, how long can you leave your money invested? If you do not have the money to invest, that may be something you are saving towards.

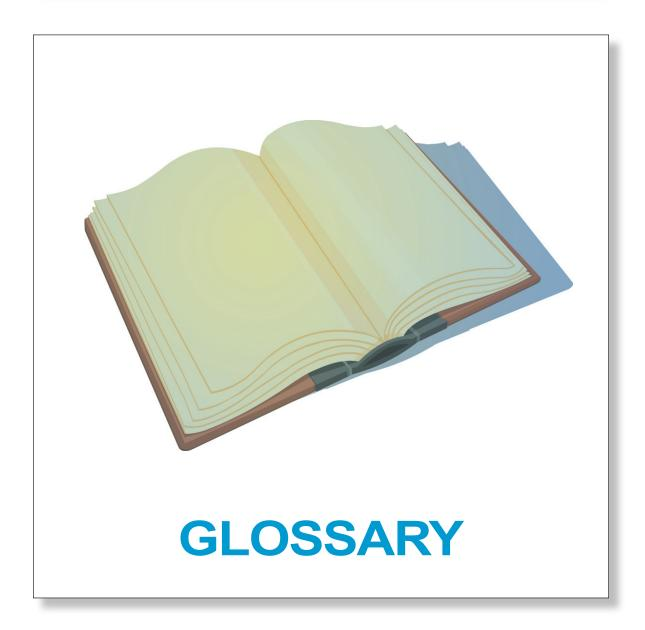
How do I feel about risking my money? Do you have two to six months of expenses in a savings account? Is investing right for you?

#### **ACTION PLAN**

What will I do now to save toward my goals?

What will I do by the end of the month to save toward my goals?

What will I do by the end of the year to save toward my goals?



#### **ANNUAL PERCENTAGE YIELD (APY)**

APY is the amount of interest you will earn on a yearly basis expressed as a percentage. The APY includes the effect of compounding. When comparing different accounts, you should compare the APYs of the savings products, not the interest rates. The higher the APY, the higher the interest you will receive.

#### **BONDS**

When you purchase a bond, you are essentially loaning money to a corporation or to the government for a certain period of time, called a "term." The bond certificate promises the corporation or government will repay you on a specific date with a fixed rate of interest.

#### **CERTIFICATES OF DEPOSIT (CDS)**

CDs are accounts where you leave your money for a set period of time called a term, such as six months or one, two, or five years. You usually earn a higher rate of interest than in a regular savings account. The longer you promise to keep your money in a CD, the higher the interest rate. Be sure to think about your cash needs before opening a CD because you will pay a penalty if you withdraw your money early.

#### **CLUB ACCOUNT**

A club account is a type of savings account you join to save money for a special reason, such as holidays or family vacations. Club accounts usually require you to make regular deposits.

#### DIVERSIFICATION

Diversification means you spread the risk of loss in a variety of savings and investment options. It is the concept of "don't put all your eggs in one basket."

#### 401(K) AND 403(B) RETIREMENT PLANS

401(k) plans are retirement plans that some private corporations offer their employees. A 403(b) plan is similar to a 401(k), but is offered to employees of some non-profit organizations. In both types of plans, you choose to deduct part of your paycheck and place it into the investment strategy you design. The plans allow you to choose different types of investments, depending on how much risk you want to take. The money you place into the account lowers your taxable income. The employer usually matches a portion of your contribution, sometimes up to 50 percent. The funds grow tax-free until the money is withdrawn during retirement.

#### **EQUITY**

When referring to a home, equity is the difference between how much the house is worth and how much you owe on the house.

#### **INVESTMENT**

A savings option purchased for future income or financial benefit.

#### **INDIVIDUAL RETIREMENT ACCOUNT (IRA)**

An IRA is a retirement account that lets you save and invest money tax-free until you withdraw it when you retire. You can contribute up to \$2,000 a year. There are different types of IRAs, including traditional and Roth IRAs.

#### LIQUIDITY

Liquidity refers to the ease with which an asset (a thing of value) can be turned into cash without losing its value. For example, cash is the most liquid; a certificate of deposit (CD) may be liquidated, but you pay an early withdrawal penalty; a house might be your least liquid asset because it takes time to sell.

#### MONEY MARKET ACCOUNTS

A money market account is one that usually pays a higher rate of interest than a regular savings account. Money market accounts usually require a higher minimum balance to earn interest, but they also pay higher rates for higher balances.

#### **MUTUAL FUNDS**

A mutual fund is a professionally managed collection of money from a group of investors. A mutual fund manager invests your money in some combination of various stocks, bonds, and other products. The fund manager determines the best time to buy and sell the products in the fund. By combining your resources with other investors in a mutual fund, you can diversify even a small investment, which should reduce risk.

#### **RISK VERSUS RETURN**

This means that the more risk you take in your investment, the higher the expected return on that investment. However, there is also a higher risk that you might lose the entire amount you invested.

#### STATEMENT SAVINGS ACCOUNT

A statement savings account is an account that earns interest. If you have a statement savings account, you will usually receive a quarterly statement that lists all of your transactions (withdrawals, deposits, fees, and interest earned).

#### STOCKS

When you buy stocks (shares), you become part owner of the company. If the company does well, you might receive periodic dividends. Dividends are part of a company's profits given back to you when you own stock in the company. If the company does poorly, you might lose your money.

#### **U.S. SAVINGS BONDS**

Savings bonds are one type of Treasury securities. They are a long-term investment option backed by the full faith and credit of the U.S. government. Purchasing these bonds is an easy way to save small amounts of money, and they are often purchased for a child's education; however, they may be used for any purpose. Savings bonds can be purchased at a financial institution for as little as \$25 or through payroll deductions.

#### **U.S. TREASURY SECURITIES**

U.S. Treasury securities are debt instruments. When you purchase a Treasury security, you are loaning money to the government. Treasury securities are backed by the full faith and credit of the U.S. government, which means the government guarantees interest and principal payments will be made on time. Treasury securities include:

- Savings bonds, which can earn interest for up to 30 years, but can be cashed after six months.
- Treasury bills, which mature in one year or less from their issue date.
- Treasury notes, which mature in more than a year, but not more than 10 years from the issue date.
- Treasury bonds, which mature in more than 10 years from the issue date.

Treasury bills, notes, and bonds are transferable, which means you can buy or sell them in the securities market. You can buy Treasury bills, notes, and bonds for a minimum of \$1,000.

#### FOR FURTHER INFORMATION

# FEDERAL DEPOSIT INSURANCE CORPORATION (FDIC)

Division of Supervision & Consumer Protection

2345 Grand Boulevard, Suite 1200 Kansas City, Missouri 64108

1-877-ASK-FDIC (1-877-275-3342) Email: consumer@fdic.gov www.fdic.gov

## U.S. FINANCIAL LITERACY AND EDUCATION COMMISSION

www.mymoney.gov 1-888-My-Money (1-888-696-6639)

MyMoney.gov is the U.S. Government's website dedicated to teaching all Americans about financial education. Whether you are planning to buy a home, balancing your checkbook, or investing in your 401k, the resources on MyMoney.gov can help you.

Throughout the site, you will find important information from 20 Federal agencies.

# FEDERAL CONSUMER INFORMATION CENTER (FCIC)

www.pueblo.gsa.gov 800-688-9889

The Federal Consumer Information Center (FCIC) provides free online consumer information to help the public. The FCIC produces the Consumer Action Handbook, which is designed to help citizens find the best sources for assistance with their consumer problems and questions.

# USA.GOV: THE FEDERAL GOVERNMENT'S WEB PORTAL

www.usa.gov

FirstGov.gov is the official gateway to all government information.

# CONSUMER.GOV: A RESOURCE FOR CONSUMER INFORMATION FROM THE FEDERAL GOVERNMENT

www.consumer.gov

#### **DEPARTMENT OF EDUCATION**

www.ed.gov/students

The Department of Education provides Information relating to college, financing, and student aid.

For other education-related resources:

- Complete the FAFSA online at www.fafsa.ed.gov.
- Find out more about scholarships at www.ftc.gov/bcp/menus/consumer/ education/scholarships.shtm.
- For more information on Federal Loan Programs, *studentaid.ed.gov*.

#### FEDERAL TRADE COMMISSION

www.ftc.gov 877-FTC-HELP (382-4357)

The Federal Trade Commission website offers practical information on a variety of consumer topics, including credit and identity theft.

# DEPARTMENT OF HOUSING AND URBAN DEVELOPMENT (HUD)

www.hud.gov 800-669-9777

The HUD website offers educational resources on buying and renting homes.

#### **INTERNAL REVENUE SERVICE**

www.irs.gov

You can get copies of IRS publications and forms at this website or by calling 800-829-3676. Call 800-829-1040 for questions about your income taxes.

## SECURITIES AND EXCHANGE COMMISSION (SEC)

www.sec.gov 800-SEC-0330

The SEC provides information about investing.

#### SOCIAL SECURITY ADMINISTRATION

www.ssa.gov 800-772-1213

You can find out about Social Security benefits at this site.

#### **GO DIRECT**

www.GoDirect.org (800) 333-1795

To quickly and easily sign up for direct deposit of your Social Security or other federal benefit payments, contact Go Direct, a campaign sponsored by the U.S. Department of the Treasury and the Federal Reserve Banks.

## NATIONAL ASSOCIATION OF SECURITIES DEALERS

www.nasd.com 1-800-289-9999

The National Association of Securities Dealers provides information about registered securities brokers to help you decide whether to do business with them.

THE CENTER FOR SOCIAL DEVELOPMENT (CSD), GEORGE WARREN BROWN SCHOOL OF SOCIAL WORK, WASHINGTON UNIVERSITY, ST. LOUIS, MO.

gwbweb.wustl.edu/csd/asset/idas.htm

The CSD Website includes useful information on Individual Development Accounts (IDAs).